disease at the Italian epicentre of the SARS-CoV-2 epidemic: an observational cohort study. Lancet. 2020 May 13 [Epub ahead of print]. https://doi.org/10.1016/S0140-6736(20)31103-X

- Wölfel R, Corman VM, Guggemos W, Seilmaier M, Zange S, Müller MA, et al. Virological assessment of hospitalized patients with COVID-2019. Nature. 2020;581:465–9. https://doi.org/10.1038/s41586-020-2196-x
- Xu Y, Li X, Zhu B, Liang H, Fang C, Gong Y, et al. Characteristics of pediatric SARS-CoV-2 infection and potential evidence for persistent fecal viral shedding. Nat Med. 2020;26:502–5. https://doi.org/10.1038/s41591-020-0817-4
- Xiao F, Sun J, Xu Y, Li F, Huang X, Li H, et al. Infectious SARS-CoV-2 in feces of patient with severe COVID-19. Emerg Infect Dis. 2020 May 18 [Epub ahead of print]. https://doi.org/10.3201/eid2608.200681
- Xiao F, Tang M, Zheng X, Liu Y, Li X, Shan H. Evidence for gastrointestinal infection of SARS-CoV-2. Gastroenterology. 2020;158:1831–1833.e3. https://doi.org/10.1053/ j.gastro.2020.02.055
- To KK-W, Tsang OT-Y, Yip CC-Y, Chan K-H, Wu T-C, Chan JM-C, et al. Consistent detection of 2019 novel coronavirus in saliva. Clin Infect Dis. 2020 Feb 12 [Epub ahead of print]. https://doi.org/10.1093/cid/ciaa149
- Stadnytskyi V, Bax CE, Bax A, Anfinrud P. The airborne lifetime of small speech droplets and their potential importance in SARS-CoV-2 transmission. Proc Natl Acad Sci U S A. 2020 May 13 [Epub ahead of print]. https://doi.org/10.1073/ pnas.2006874117

Address for Correspondence: Eun Hwa Choi, Department of Pediatrics, Seoul National University Children's Hospital, 101 Daehak-ro, Jongno-gu, Seoul, 03080, South Korea; email: eunchoi@snu.ac.kr

Coronavirus Disease Exposure and Spread from Nightclubs, South Korea

Cho Ryok Kang, Jin Yong Lee, Yoojin Park, In Sil Huh, Hyon Jeen Ham, Jin Kyeong Han, Jung II Kim, Baeg Ju Na, Seoul Metropolitan Government COVID-19 Rapid Response Team (SCoRR Team)

Author affiliations: Seoul Metropolitan Government, Seoul, South Korea (C.R. Kang, H.J. Ham, J.K. Han, J.I. Kim, B.J. Na); Seoul National University Boramae Medical Centre, Seoul (J.Y. Lee); Seoul Centre for Infectious Disease Control and Prevention, Seoul (Y. Park, I.S. Huh) At least 246 cases of coronavirus disease (COVID-19) have been linked to nightclubs in Seoul, South Korea. During the April 30–May 5 holiday, young adults from across the country who visited nightclubs in Seoul contracted COVID-19 and spread it nationally. Nightclubs were temporarily closed to limit COVID-19 spread.

South Korea had 10,801 confirmed cases of coronavirus disease (COVID-19) by May 4, 2020 (1). The epidemic curve of the cumulative number of cases had plateaued in April (Appendix Figure 1, https:// wwwnc.cdc.gov/EID/article/26/10/20-2573-App1. pdf). Nightclubs that had been closed as part of the social distancing policy reopened on April 30, ahead of the April 30–May 5 Golden Week holiday. People from around the country visited the Itaewon area (Itaewon-dong) in downtown Seoul during the holiday period. Itaewon is known for its diversity and contains a US Army base, multiple embassies, and several well-known nightclubs.

Starting on May 6, several COVID-19 cases were confirmed among persons who had visited nightclubs in Itaewon during the holiday. Secondary transmission by case-patients linked to the Itaewon nightclubs led to local transmission of COVID-19 in other parts of the country (Figure). On May 9, the Seoul Metropolitan Government announced indefinite closure of all nightclubs in Seoul to control the source of the outbreak. Subsequently, several regions prohibited mass gatherings.

The Seoul Metropolitan Government and Yongsan-gu Office, in cooperation with the Seoul Metropolitan Police Agency, conducted contact tracing of persons who had visited any of the 5 major nightclubs in Itaewon during April 30–May 6. The use of cell phone location data, credit card records, and lists of nightclub visitors led to the identification of 5,517 persons for screening; of those, 1,257 were actively monitored. An additional 57,536 persons who had spent >30 minutes in the vicinity of the nightclubs, as determined by their cell phone location data, were sent a series of text messages encouraging them to undergo testing.

After media outlets reported that venues at the epicenter of the outbreak were gay nightclubs, a rumor spread that this COVID-19 outbreak originated among gay men. Authorities became concerned that this rumor could adversely affect nightclub visitors' willingness to be tested. Because of prejudice against homosexuality, gay men in South Korea usually experience discrimination and stigmatization and so are often unwilling to reveal their sexual identity (2). Thus, the Seoul Metropolitan Government consulted sexual-minority groups to discuss ways to encourage

DOI: https://doi.org/10.3201/eid2610.202573

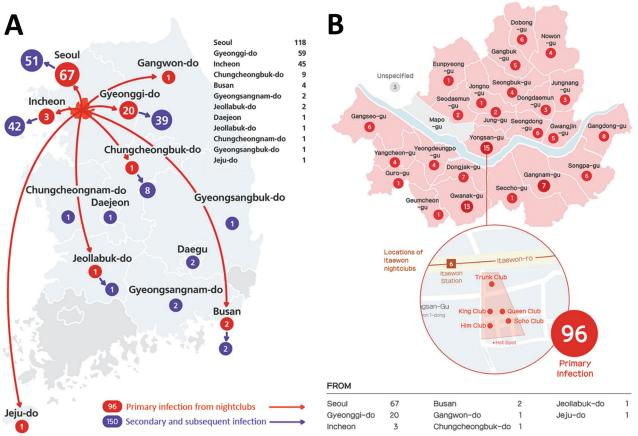


Figure. Cases related to the COVID-19 outbreak in nightclubs in Itaewon, Seoul, South Korea, that were diagnosed in major cities and provinces of South Korea as of May 25, 2020. A) Distribution of cases by city (n = 246). B) Distribution of primary and secondary cases contracted in nightclubs within the Seoul metropolitan area, by neighborhood in which the nightclubs are located (n = 118, of which 96 contracted the disease in Seoul nightclubs).

testing among gay men. The sexual-minority groups recommended anonymous testing. Therefore, the Seoul Metropolitan Government introduced anonymous testing and stated that the only information that patients were required to provide was their cell phone number for contact purposes. Through the lesbian, gay, bisexual, and transgender community, we advertised that screening clinics of public health centers were conducting anonymous testing for COV-ID-19; we also advertised anonymous testing through mass media.

We conducted large-scale testing for active casefinding among persons who had visited the Itaewon nightclubs. Patients' cell phone numbers were checked on site before testing. Demographic data were obtained by contacting those who tested positive. Of the 41,612 total tests conducted by May 25, a total of 35,827 (86.1%) were conducted on Itaewon nightclub visitors, 5,785 (13.9%) on contacts of casepatients linked to the Itaewon nightclubs, and 1,627 (3.9%) tests conducted on anonymous persons. The prevalence of positive results for COVID-19 in nightclub visitors was 0.19% (67/35,827); in their contacts, 0.88% (51/5,785); and in anonymously tested persons, 0.06% (1/1,627).

As of May 25, a total of 246 confirmed nightclub-associated cases had been reported; 96 (39%) of those were primary cases and 150 (61%) were secondary cases (Figure). The estimated attack rate among nightclub visitors was 1.74% (96/5,517). Of the total number of confirmed cases, 118 positive case-patients (47.9%) live in Seoul; among those, 67 (56.8%) were primary cases, 32 (27.1%) secondary cases, 7 (5.9%) tertiary cases, 4 (3.4%) quaternary cases, 4 (3.4%) fifth-order cases, and 4 (3.4%) sixthorder cases. Infections related to the nightclub outbreak continued to spread further in the community; in Seoul, COVID-19 cases related to the outbreak were identified in 9 different workplaces (several companies, the Army base, and a hospital) and 6 multiuse facilities (pubs, coin karaoke facilities, and a fitness center). In addition, we identified 7 cases of household transmission (Appendix Figure 2).

In summary, we identified 246 COVID-19 cases associated with the reopening of nightclubs in Seoul. To conduct contact tracing for this outbreak, we used multiple forms of advanced information technology, including location data from mobile devices, credit card payment history, geographic positioning service data, drug utilization review, public transportation transit pass records, and closed-circuit television footage (3). Despite the low incidence of COVID-19 in the postpeak period of the pandemic, superspreading related to visiting nightclubs in Seoul has the potential to spark a resurgence of cases in South Korea.

Acknowledgments

We thank 25 public health centers in Seoul for their efforts in responding to the COVID-19 outbreak.

About the Author

Ms. Kang is a public health officer with the Seoul Metropolitan Government. Her main research interest is the epidemiology of infectious diseases.

References

- Korea Centers for Disease Control and Prevention. Update on COVID-19 in Korea as of 4 May [in Korean]. 2020 May 04 [cited 2020 May 20]. http://ncov.mohw.go.kr/tcm BoardView.do?brdId=&brdGubun=&dataGubun=&ncvCont Seq=354347&contSeq=354347&board_id=&gubun=ALL
- Youn G. Attitudinal changes toward homosexuality during the past two decades (1994–2014) in Korea. J Homosex. 2018;65: 100–16. https://doi.org/10.1080/00918369.2017.1310512
- Park S, Choi GJ, Ko H. Information technology-based tracing strategy in response to COVID-19 in South Korea – privacy controversies. JAMA. 2020;323:2129–30. https://doi.org/ 10.1001/jama.2020.6602

Address for correspondence: Jin Yong Lee, Department of Public Health and Community Medicine, Seoul Metropolitan Government-Seoul National University Boramae Medical Center, Seoul, 07061, South Korea; email: jylee2000@gmail.com

Rapid Screening Evaluation of SARS-CoV-2 IgG Assays Using Z-Scores to Standardize Results

Marie K. Das, Anu Chaudhary, Andrew Bryan, Mark H. Wener, Susan L. Fink, Chihiro Morishima

Author affiliation: University of Washington, Seattle, Washington, USA

DOI: https://doi.org/10.3201/eid2610.202632

Many serologic tests are now available for measuring severe acute respiratory syndrome coronavirus 2 antibodies to evaluate potential protective immunity and for seroprevalence studies. We describe an approach to standardizing positivity thresholds and quantitative values for different assays that uses z-scores to enable rapid and efficient comparison of serologic test performance.

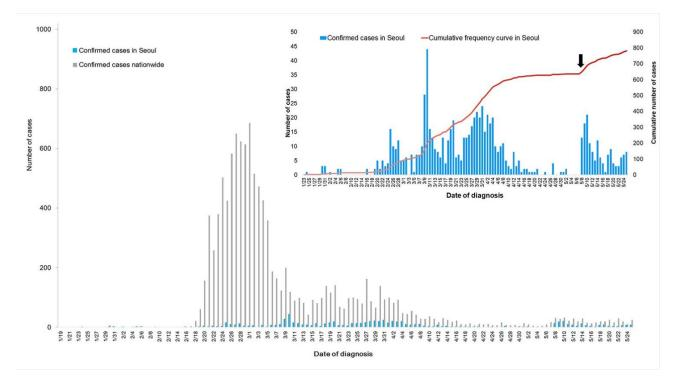
Measurement of severe acute respiratory syndrome coronavirus 2 (SARS-CoV-2) antibodies has become increasingly important for assessing potential immunity as the coronavirus disease (COVID-19) pandemic evolves. Most immunoassays for SARS-CoV-2 antibodies yield quantitative converted to qualitative results, requiring a positivity threshold whose basis might be unclear when provided by the manufacturer. Using specimens from hospitalized patients with acute COVID-19 and archived pre-COVID-19 serum samples, we established standardized positivity thresholds and quantitative values for multiple commercially available immunoassays, which enabled efficient screening comparison of serologic reagents.

Remnant blood specimens were selected from a convenience sample of patients given diagnoses of COVID-19 by using a laboratory-developed reverse transcription PCR (1). Serologic testing was performed at the University of Washington Clinical Immunology Laboratory after institutional review board approval (study #9954).

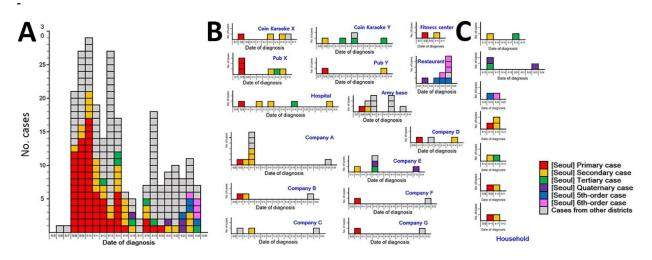
We used 4 commercial SARS-CoV-2 IgG ELISA kits: Euroimmun IgG Kit (lot no. E200225BV; https:// www.euroimmun.com) with recombinant structural protein (spike [S] 1 domain) as target (2); Epitope Diagnostics (EPI) EDI Novel Coronavirus COVID19 IgG Kit (lot no. P529, http://www.epitopediagnostics.com) with nucleocapsid protein (NP) as target; ImmunoDiagnostics anti-SARS-CoV-2-NP IgG Kit (lot no. N0313; https://www.immunodiagnostics.com.hk) with NP as target; and ImmunoDiagnostics anti-SARS-CoV-2-S1RBD IgG Kit (lot no. S0313) with receptor-binding

Coronavirus Disease Exposure and Spread from Nightclubs, South Korea

Appendix



Appendix Figure 1. A) Epidemic curves of confirmed cases of coronavirus disease in Seoul, South Korea, and nationally through May 25, 2020. B) Cumulative cases and frequency curve of coronavirus disease in Seoul.



Appendix Figure 2. Epidemic curves of the COVID-19 outbreak related to nightclubs in Itaewon, Seoul, as of May 25, 2020. A) Overall epidemic curve of the COVID-19 outbreak related to Itaewon nightclubs.B) Epidemic curves of the COVID-19 cases by facility with an outbreak. C) Epidemic curves of COVID-19 household transmission by persons related to Itaewon nightclub visits in Seoul.