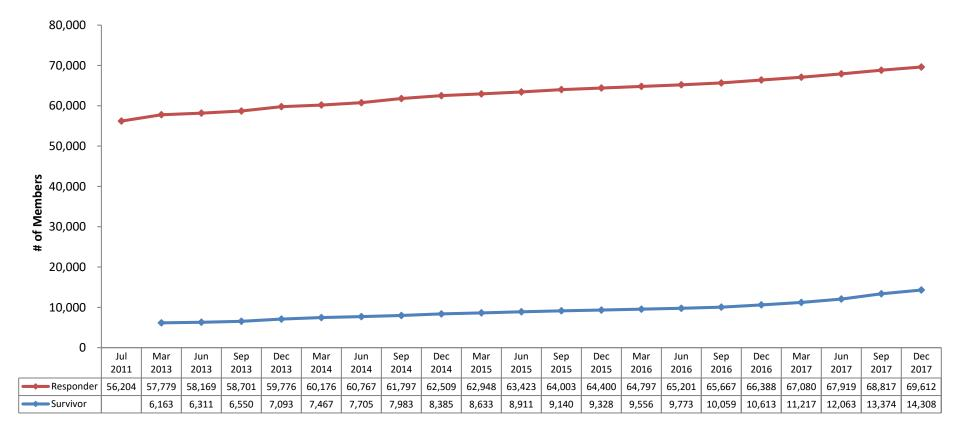
World Trade Center Health Program Program at a Glance

As of December 31st, 2017

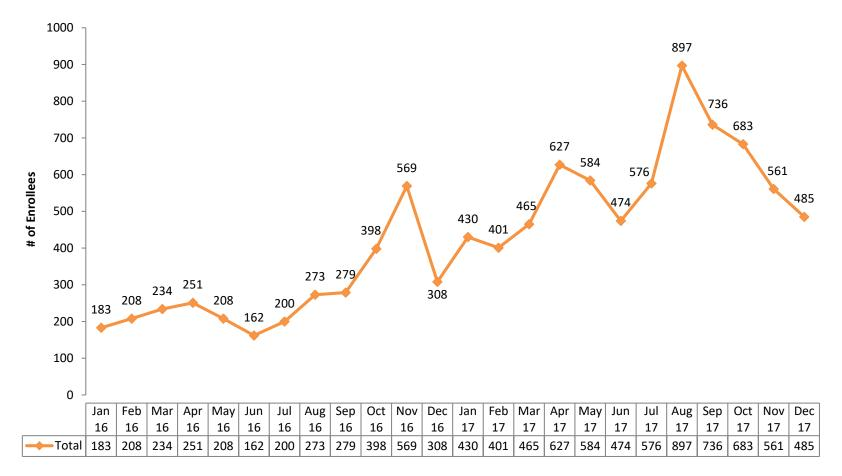
Below you will find general program information related to members enrolled and members certified for treatment of health conditions in the WTC Health Program.

Overall Enrollment: Responder and Survivor



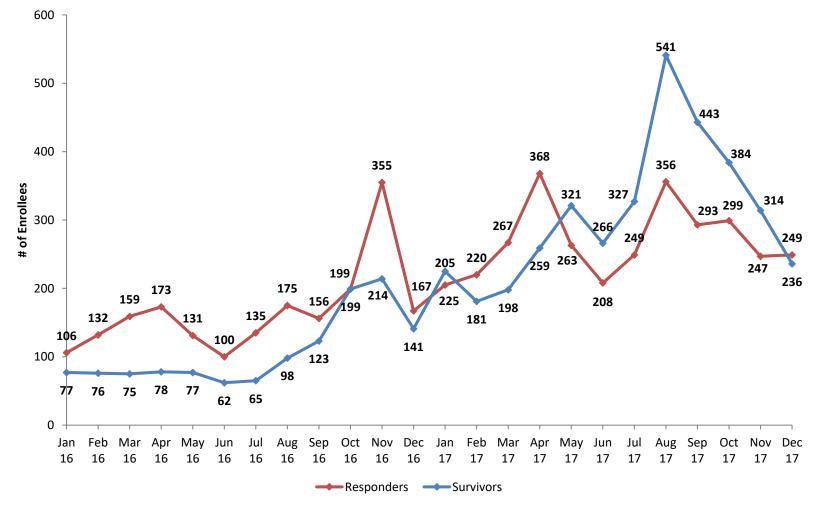
Note: The Program started on July 1, 2011, and at that time, 56,204 Responders were "grandfathered" from previous Federal activities. On September 29, 2011, 4,762 Survivors were likewise "grandfathered". The chart above depicts enrollment from the beginning of the Program, starting with "grandfathered" members and the cumulative addition of new members each quarter. The date labels correspond to the end of the quarter (i.e., December 2016 represents cumulative members through December 31, 2016).

New Enrollees Past 24 Months

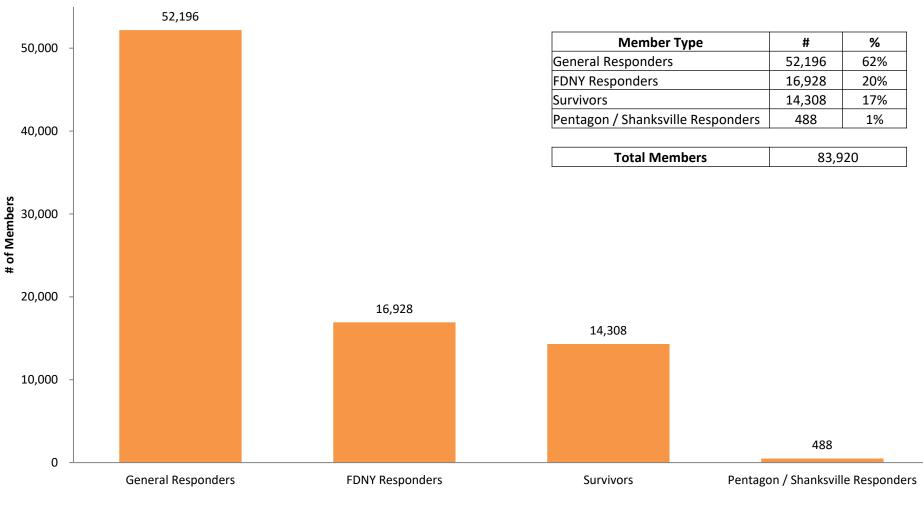


* Monthly totals include responders and survivors.

New Enrollees Responders and Survivors Past 24 Months

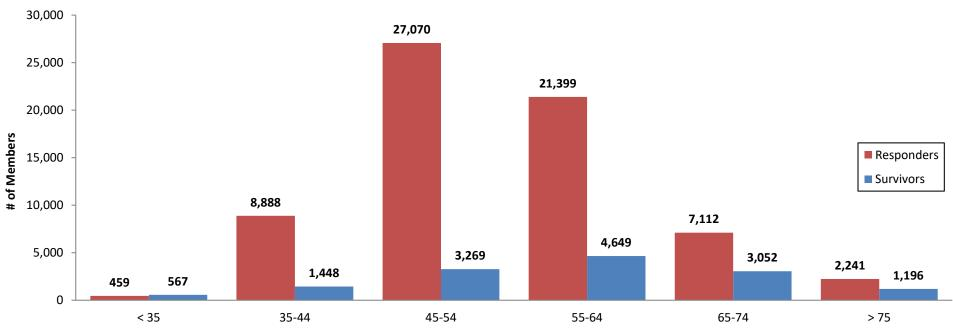


WTC Health Program Enrollment by Member Type



* Of the total members, 1,565 are deceased.

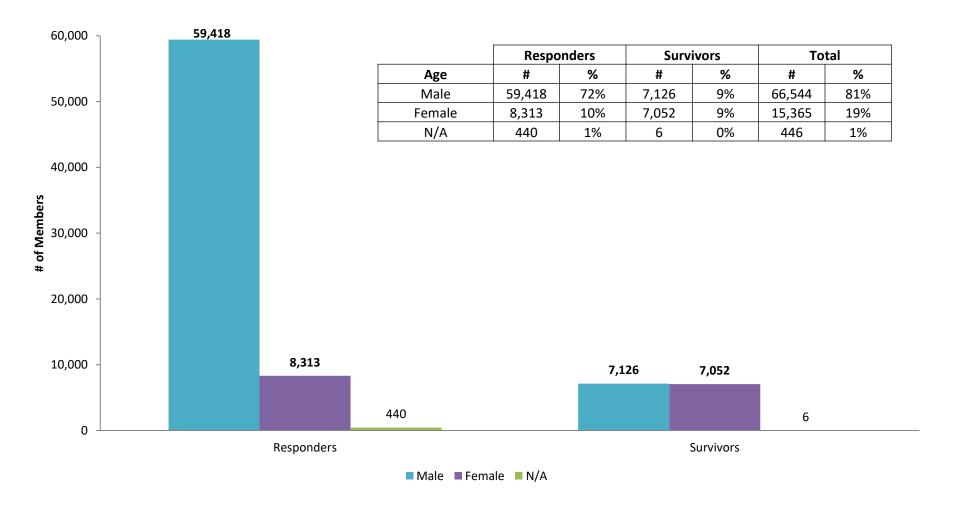
WTC Health Program Member Age Distribution



	Responders		Survivors		Total		
Age	#	%	#	%	#	%	
< 35	459	1%	567	1%	1,026	1%	
35-44	8,888	11%	1,448	2%	10,336	13%	
45-54	27,070	33%	3,269	4%	30,339	37%	
55-64	21,399	26%	4,649	6%	26,048	32%	
65-74	7,112	9%	3,052	4%	10,164	12%	
> 75	2,241	3%	1,196	1%	3,437	4%	
N/A	1,002	1%	3	0%	1,005	1%	
Total Members	68,171	83%	14,184	17%	82,355		

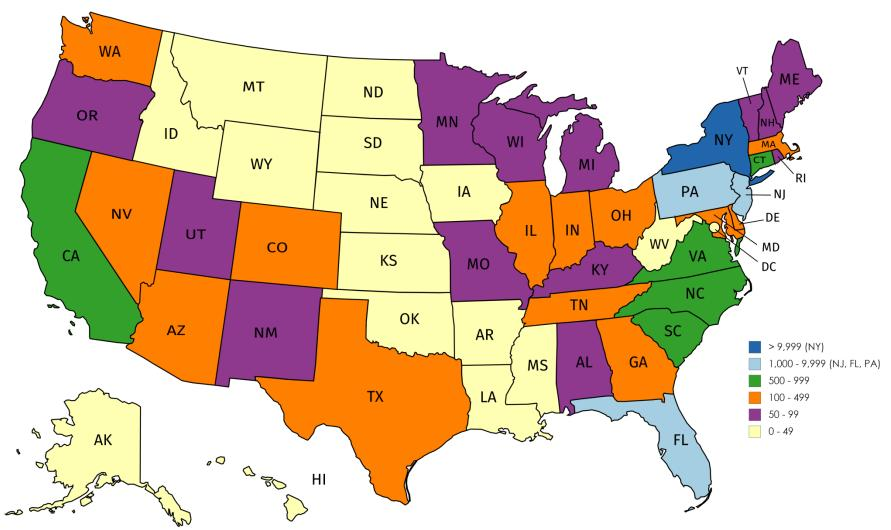
* These Data do not include the 1,441 deceased Responders or 124 deceased Survivors

WTC Health Program Member Type by Gender



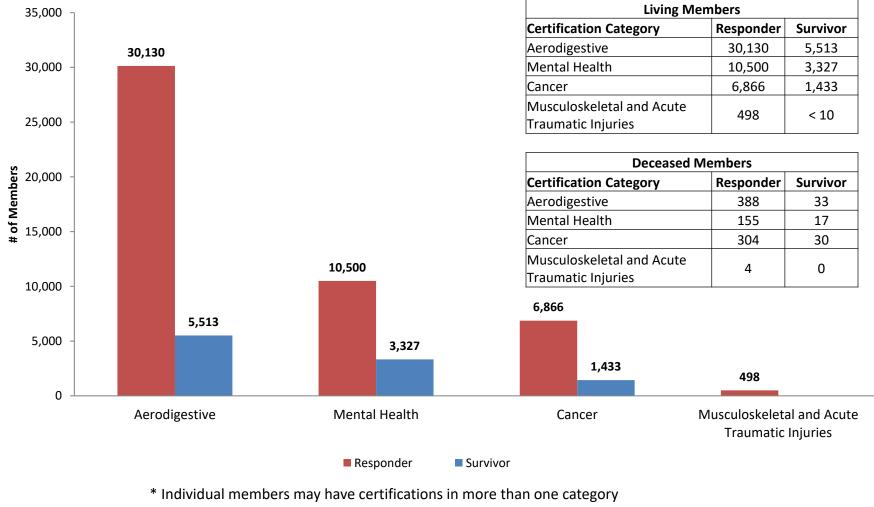
* These Data do not include the 1,393 deceased Males or 172 deceased Females

WTC Health Program Enrollment by State



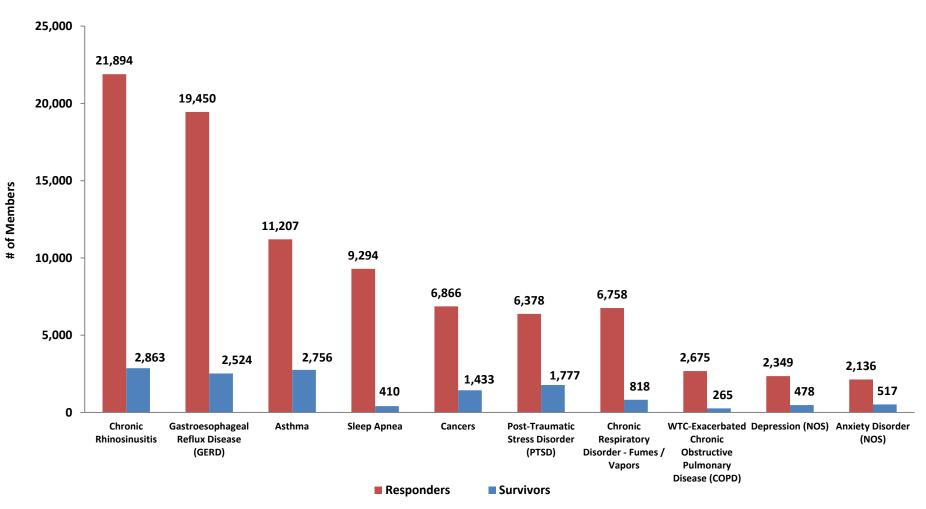
Note: Of the 83,920 members enrolled in the Program, 12,600 members are served through the Nationwide Provider Network.

Members with Certifications by Zadroga Act Categories of Conditions



* Data in the bar chart represent living members only

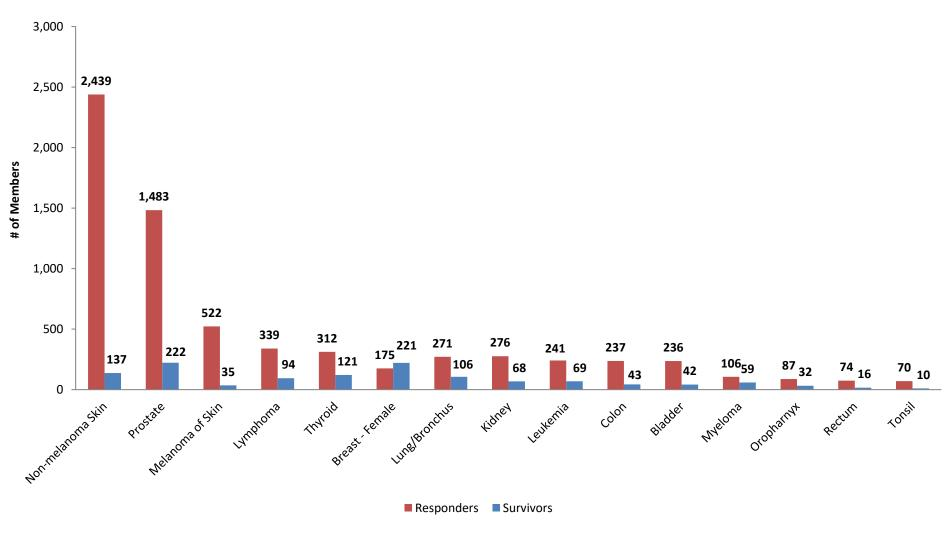
Top 10 Certified Conditions



*Individual members may have certifications in more than one category.

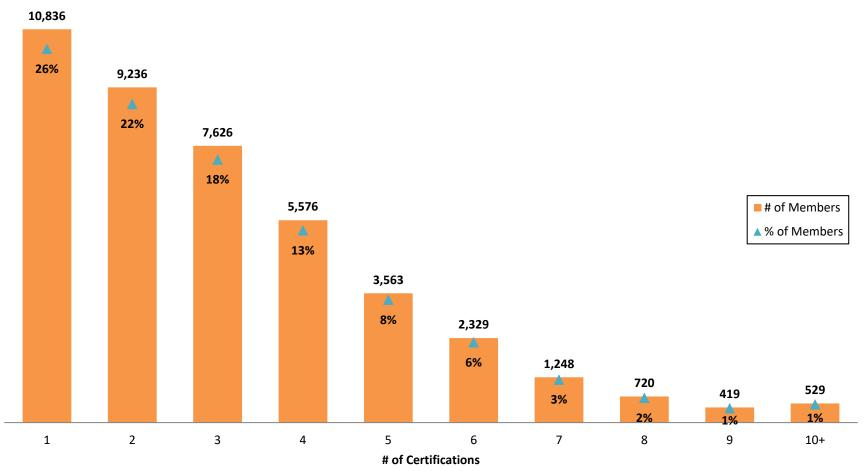
* (NOS) refers to "Not Otherwise Specified"

Top 15 Certified Cancers



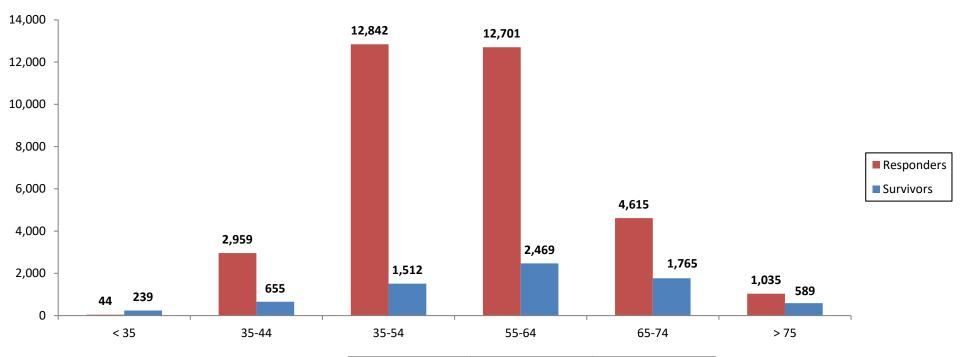
*Individual members may have certifications in more than one category.

Number of Members with Only the Number of Certifications



* 42,082 members have one or more certifications, which is the sum of the numbers on the chart above

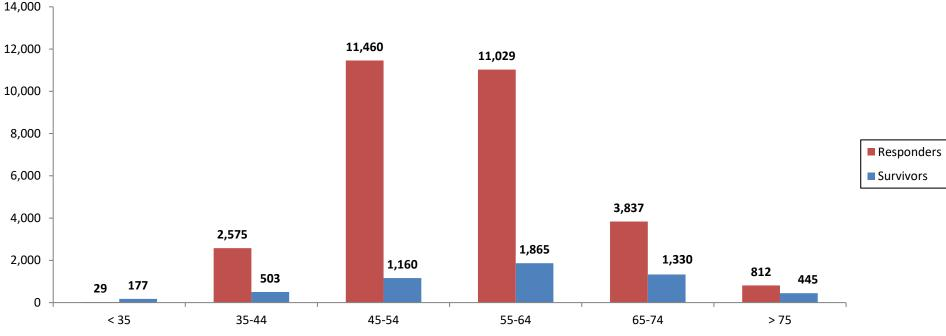
Members with Certifications Age Distribution*



	Responders		Survivors		Total	
Age	#	%	#	%	#	%
< 35	44	0%	239	1%	283	1%
35-44	2,959	7%	655	2%	3,614	9%
45-54	12,842	31%	1,512	4%	14,354	35%
55-64	12,701	31%	2,469	6%	15,170	37%
65-74	4,615	11%	1,765	4%	6,380	15%
> 75	1,035	2%	589	1%	1,624	4%

* 41,425 members hold at least one certification. These data do not include the 657 deceased members who held certifications

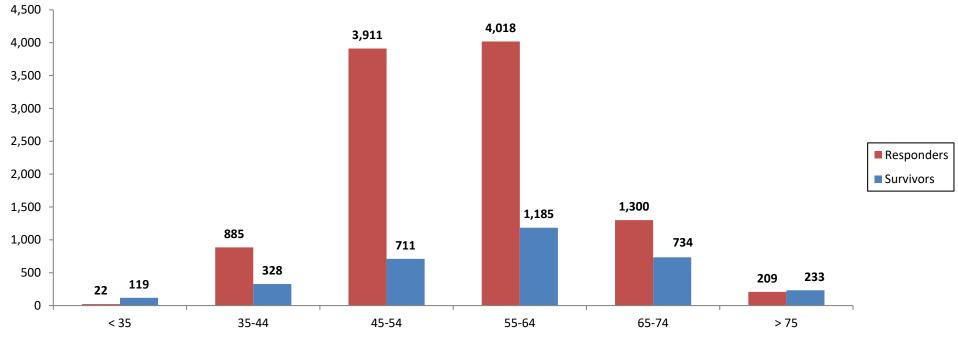
Members with Aerodigestive Certifications Age Distribution*



	Responders		Survivors		Total	
Age	#	%	#	%	#	%
< 35	29	0%	177	1%	206	1%
35-44	2,575	7%	503	1%	3,078	9%
45-54	11,460	33%	1,160	3%	12,620	36%
55-64	11,029	31%	1,865	5%	12,894	37%
65-74	3,837	11%	1,330	4%	5,167	15%
> 75	812	2%	445	1%	1,257	4%

* 35,222 members hold at least one Aerodigestive certification. These data do not include 421 deceased members who held Aerodigestive certifications.

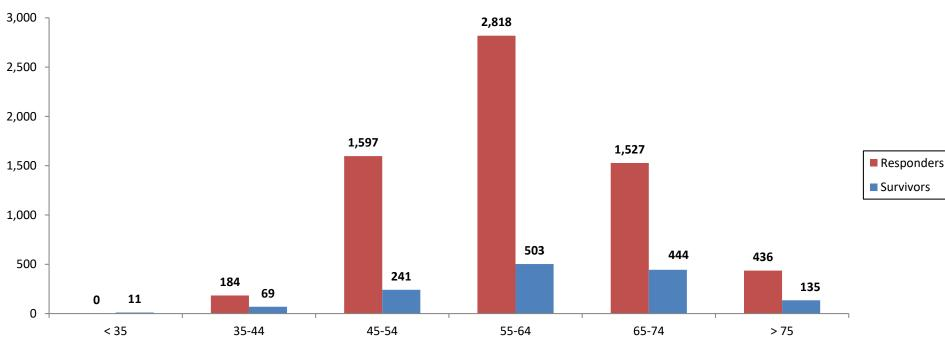
Members with Mental Health Certifications Age Distribution*



	Responders		Survivors		Total	
Age	#	%	#	%	#	%
< 35	22	0%	119	1%	141	1%
35-44	885	6%	328	2%	1,213	9%
45-54	3,911	29%	711	5%	4,622	34%
55-64	4,018	29%	1,185	9%	5,203	38%
65-74	1,300	10%	734	5%	2,034	15%
> 75	209	2%	233	2%	442	3%

* 13,655 members hold at least one Mental Health certification. These data do not include 172 deceased members who held Mental Health certifications.

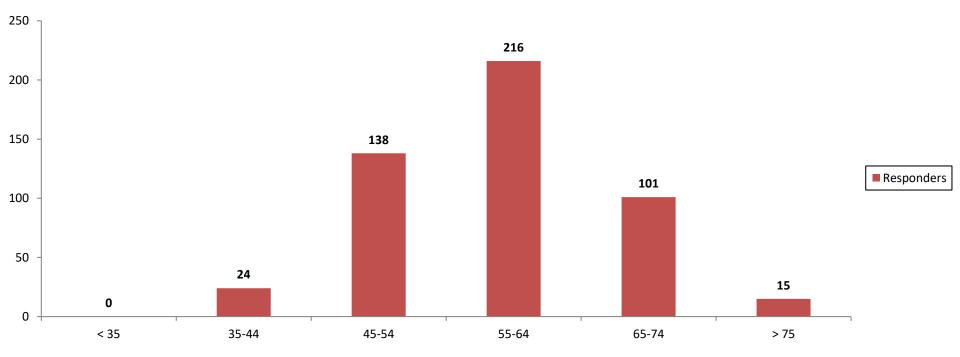
Members with Cancer Certifications Age Distribution*



	Responders		Survivors		Total	
Age	#	%	#	%	#	%
< 35	0	0%	11	0%	11	0%
35-44	184	2%	69	1%	253	3%
45-54	1,597	20%	241	3%	1,838	23%
55-64	2,818	35%	503	6%	3,321	42%
65-74	1,527	19%	444	6%	1,971	25%
> 75	436	5%	135	2%	571	7%

* 7,965 members hold at least one Cancer certification. These data do not include 334 deceased members who held Cancer certifications.

Members with Musculoskeletal and Acute Traumatic Injuries Certifications Age Distribution*



	Respo	onders	Survivors		
Age	# %		#	%	
< 35	0	0%	0	0%	
35-44	24	5%	< 10	0%	
45-54	138	28%	< 10	0%	
55-64	216	43%	< 10	0%	
65-74	101	20%	0	0%	
> 75	15	3%	0	0%	

* 499 members hold at least one Musculoskeletal certification. These data do not include 4 deceased members who held Musculoskeletal certifications.