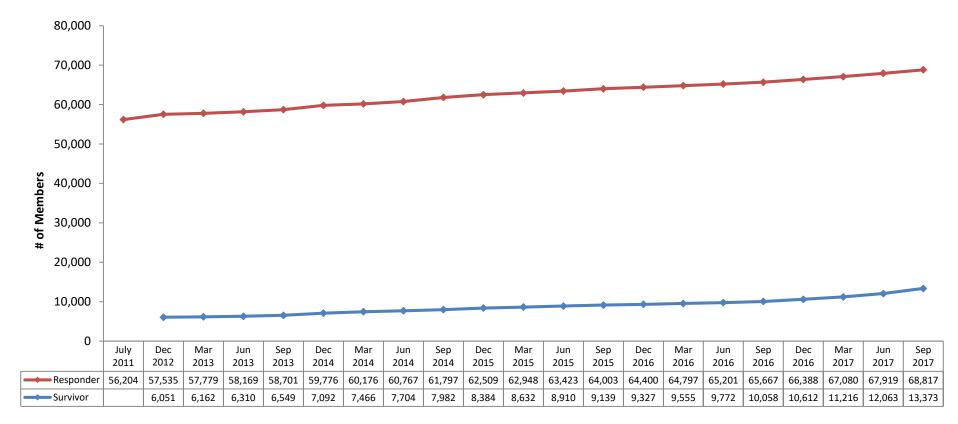
# World Trade Center Health Program Program at a Glance

As of September 30<sup>th</sup>, 2017

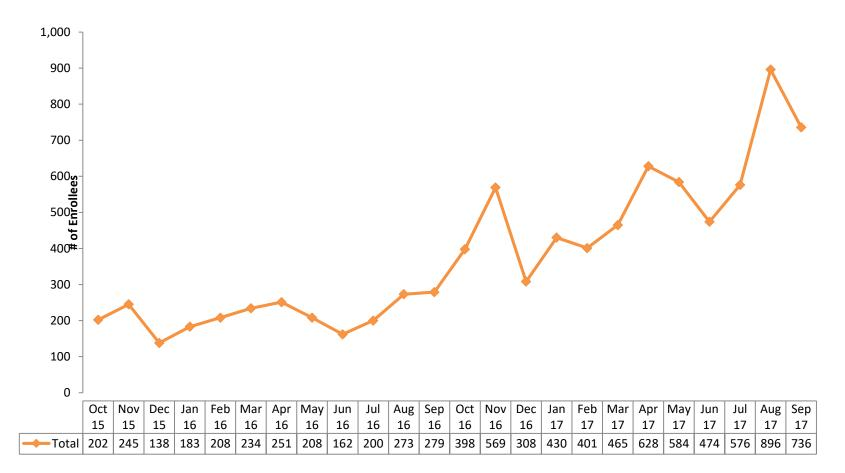
Below you will find general program information related to members enrolled and members certified for treatment of health conditions in the WTC Health Program.

# Overall Enrollment: Responder and Survivor



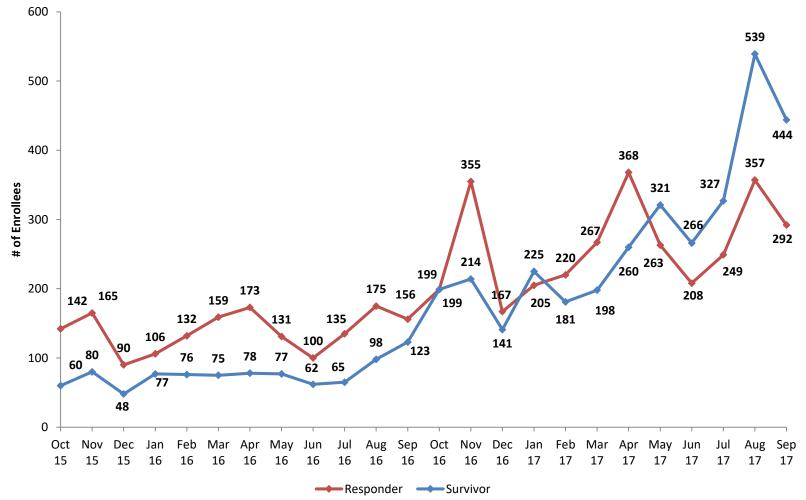
**Note:** The Program started on July 1, 2011, and at that time, 56,204 Responders were "grandfathered" from previous Federal activities. On September 29, 2011, 4,762 Survivors were likewise "grandfathered". The chart above depicts enrollment from the beginning of the Program, starting with "grandfathered" members and the cumulative addition of new members each quarter. The date labels correspond to the end of the quarter (i.e., December 2016 represents cumulative members through December 31, 2016).

# New Enrollees\* Past 24 Months



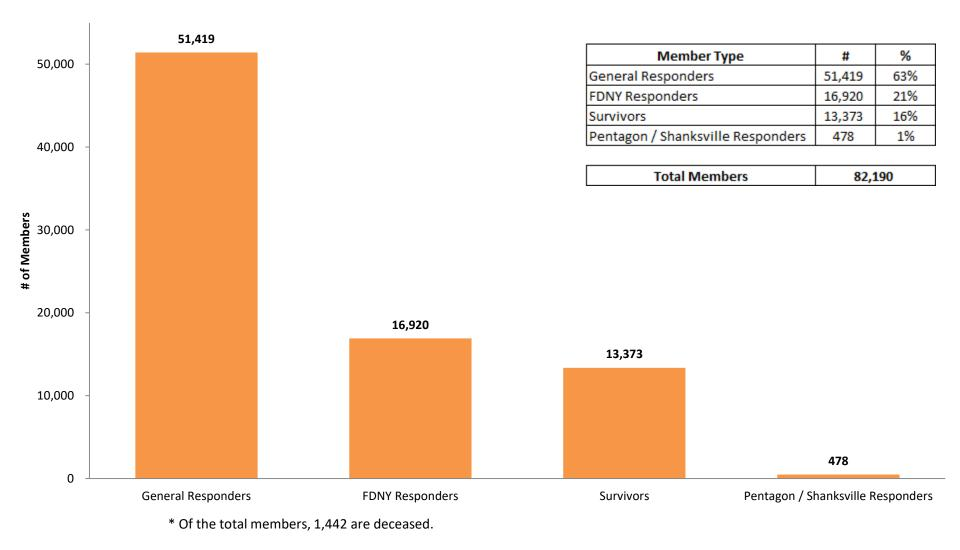
\* Monthly totals include responders and survivors.

# New Enrollees Responders and Survivors Past 12 Months

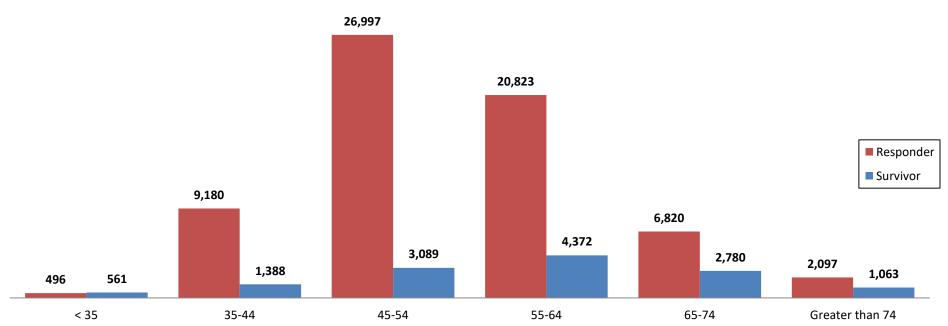


Data current as of September 30, 2017. For online access, visit www.cdc.gov/wtc/ataglance.html

## WTC Health Program Enrollment by Member Type



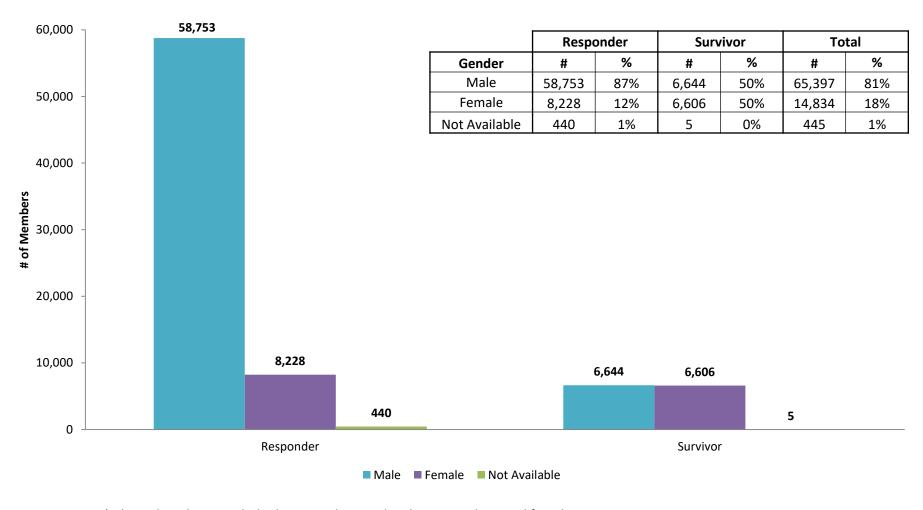
## WTC Health Program Member Age Distribution



	Responder		Survivor		Total	
Age	#	%	#	%	#	%
< 35	496	1%	561	4%	1,057	1%
35-44	9,180	14%	1,388	10%	10,568	13%
45-54	26,997	40%	3,089	23%	30,086	37%
55-64	20,823	31%	4,372	33%	25,195	31%
65-74	6,820	10%	2,780	21%	9,600	12%
Greater than 74	2,097	3%	1,063	8%	3,160	4%
Not Available	1,008	1%	2	0%	1,010	1%
Total Members	67,421	84%	13,255	16%	80,	676

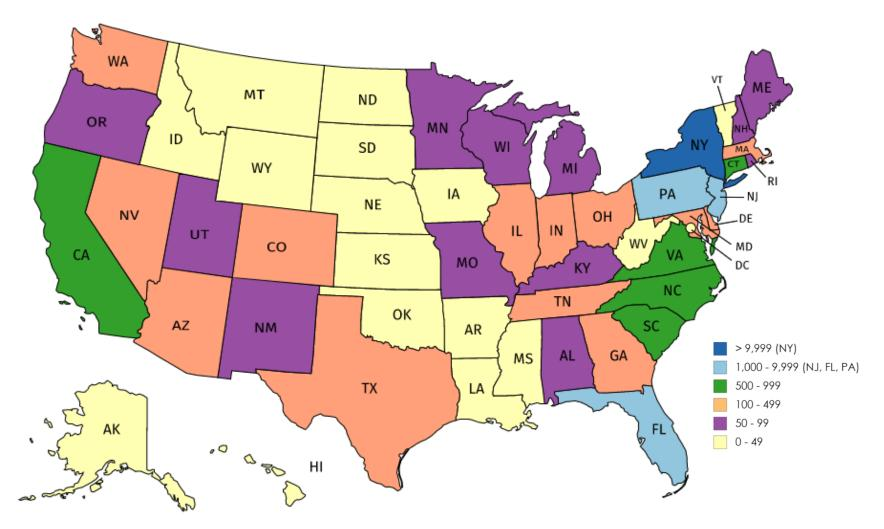
\* These data do not include the 1,396 deceased Responders or 118 deceased Survivors

## WTC Health Program Member Type by Gender



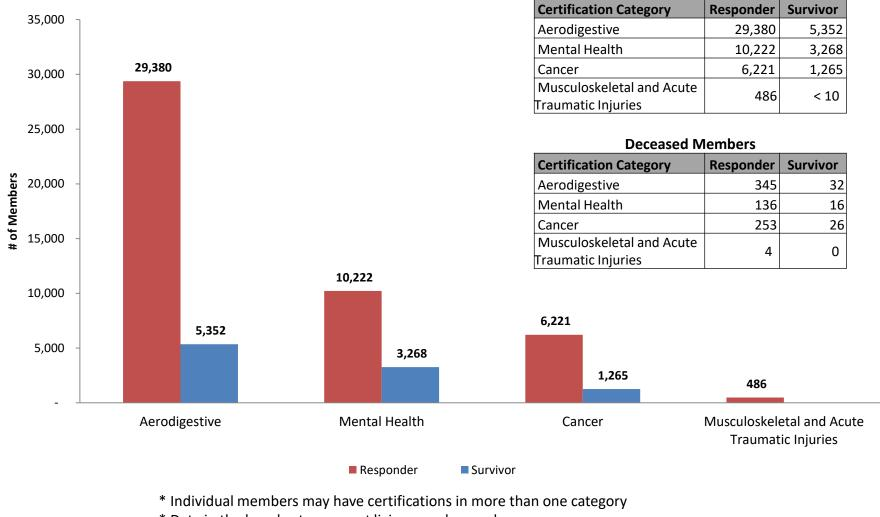
\* These data do not include the 1,348 deceased males or 166 deceased females

## WTC Health Program Enrollment by State



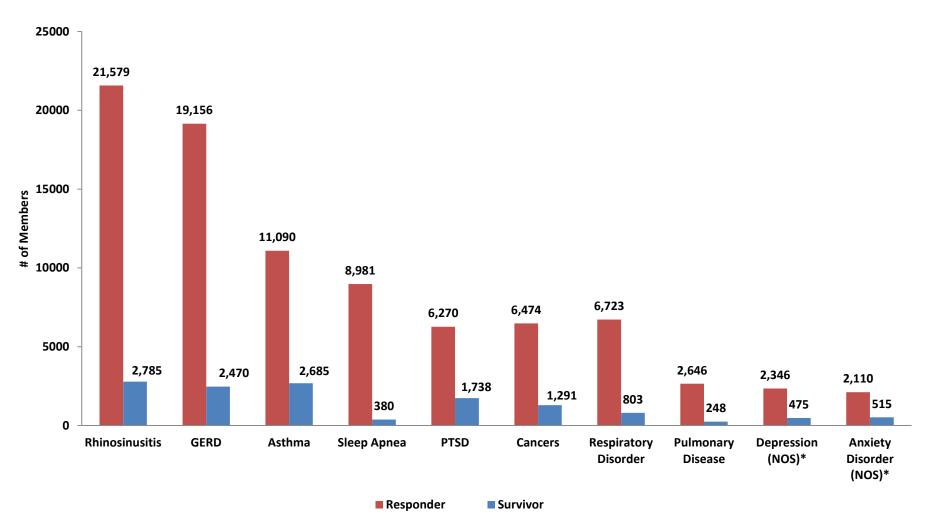
**Note:** Of the 82,190 members enrolled in the Program, 11,955 members live outside the New York City Metropolitan Area. These members are served through the Nationwide Provider Network.

# Members with Certifications by Zadroga Act Categories of Conditions



\* Data in the bar chart represent living members only

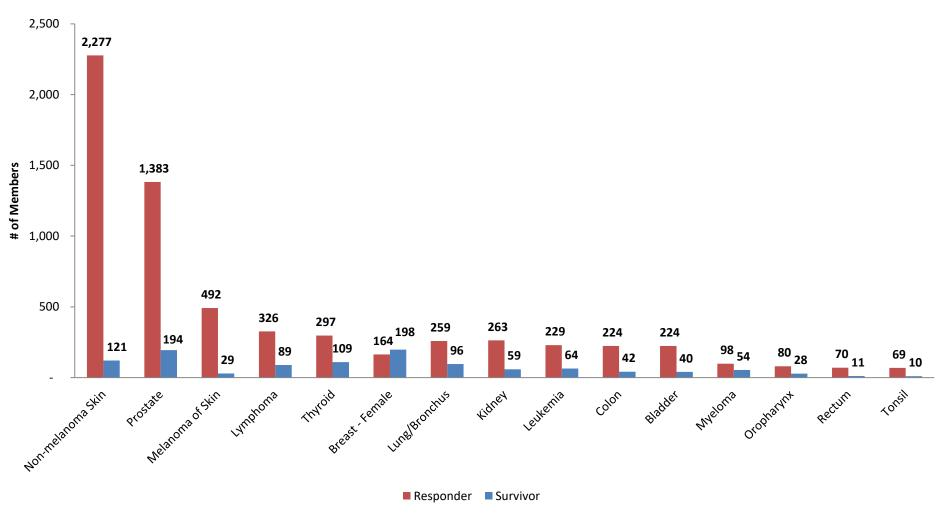
## **Top 10 Certified Conditions**



\*Individual members may have certifications in more than one category.

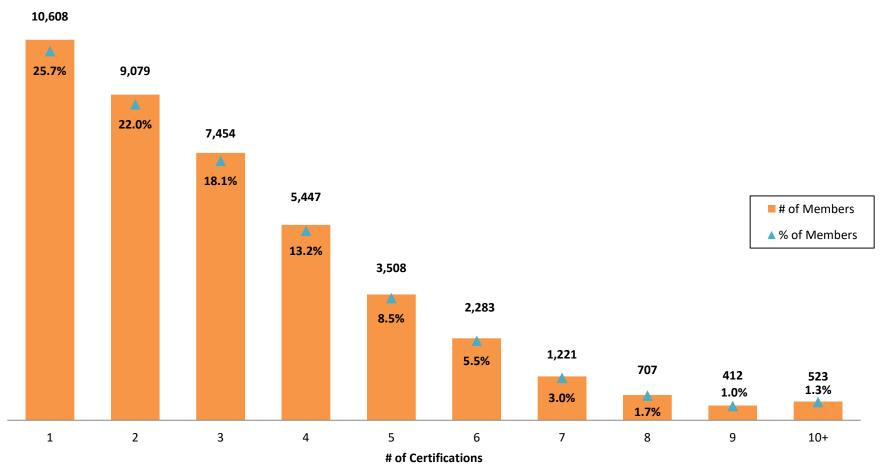
\* (NOS) refers to "Not Otherwise Specified"

## **Top 15 Certified Cancers**



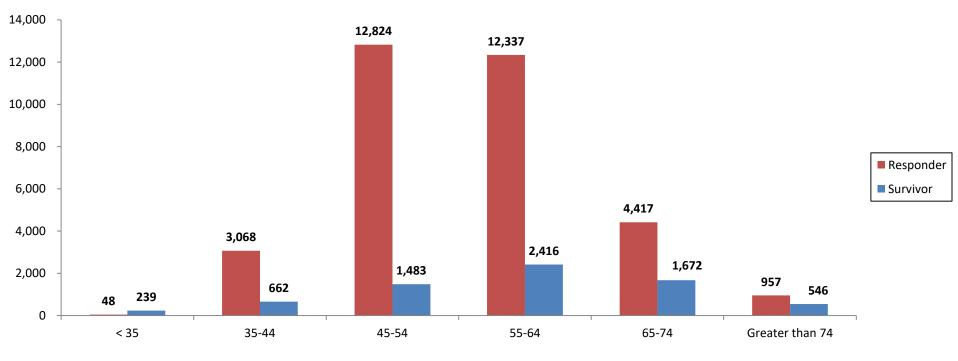
\*Individual members may have certifications in more than one category.

# Number of Members with Only the Number of Certifications



\* 41,242 members have one or more certifications, which is the sum of the numbers on the chart above

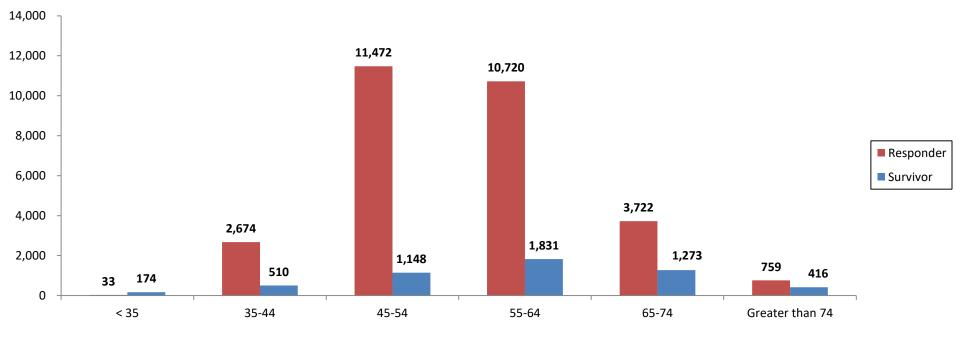
## Members with Certifications Age Distribution\*



	Responder		Survivor		Total	
Age	#	%	#	%	#	%
< 35	48	0%	239	3%	287	1%
35-44	3,068	9%	662	9%	3,730	9%
45-54	12,824	38%	1,483	21%	14,307	35%
55-64	12,337	37%	2,416	34%	14,753	36%
65-74	4,417	13%	1,672	24%	6,089	15%
Greater than 74	957	3%	546	8%	1,503	4%

\* 40,669 members hold at least one certification. These data do not include the 573 deceased members who held certifications

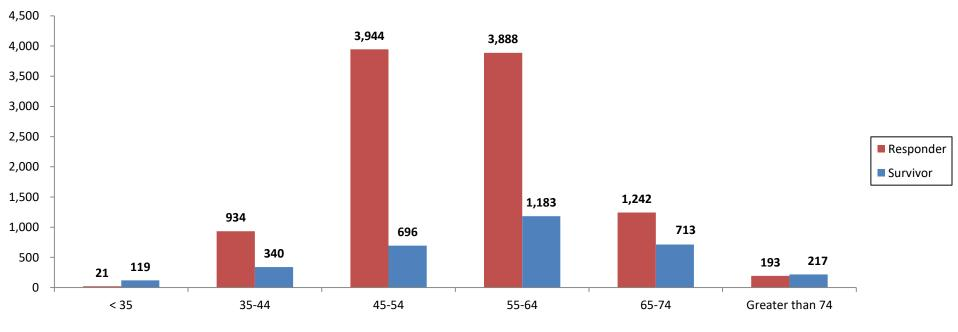
# Members with Aerodigestive Certifications Age Distribution\*



	Responder		Survivor		Total	
Age	#	%	#	%	#	%
< 35	33	0%	174	3%	207	1%
35-44	2,674	9%	510	10%	3,184	9%
45-54	11,472	39%	1,148	21%	12,620	36%
55-64	10,720	36%	1,831	34%	12,551	36%
65-74	3,722	13%	1,273	24%	4,995	14%
Greater than 74	759	3%	416	8%	1,175	3%

\* 34,732 members hold at least one Aerodigestive certification. These data do not include 377 deceased members who held Aerodigestive certifications.

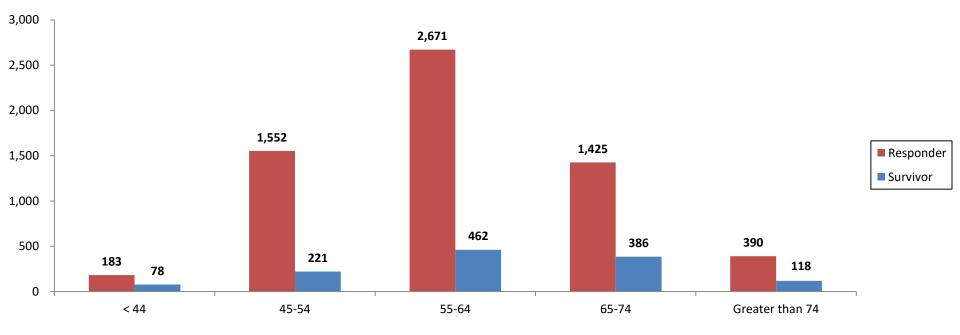
# Members with Mental Health Certifications Age Distribution\*



	Responder		Survivor		Total	
Age	#	%	#	%	#	%
< 35	21	0%	119	4%	140	1%
35-44	934	9%	340	10%	1,274	9%
45-54	3,944	39%	696	21%	4,640	34%
55-64	3 <i>,</i> 888	38%	1,183	36%	5,071	38%
65-74	1,242	12%	713	22%	1,955	14%
Greater than 74	193	2%	217	7%	410	3%

\* 13,490 members hold at least one Mental Health certification. These data do not include 152 deceased members who held Mental Health certifications.

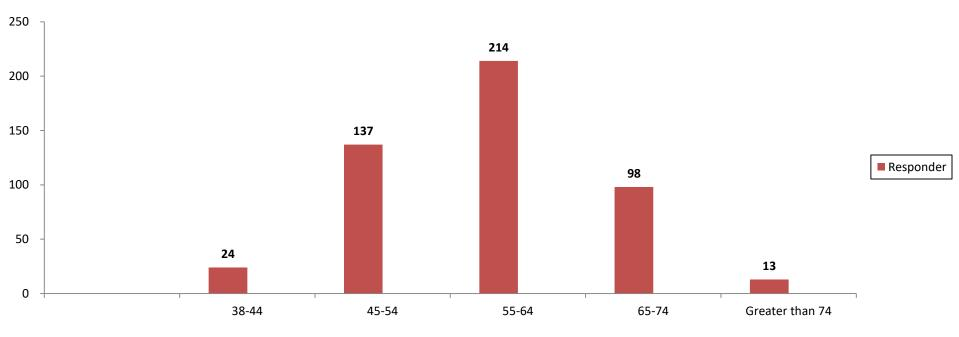
# Members with Cancer Certifications Age Distribution\*



	Responder		Survivor		Total	
Age	#	%	#	%	#	%
< 45	183	3%	78	6%	261	3%
45-54	1,552	25%	221	17%	1,773	24%
55-64	2,671	43%	462	37%	3,133	42%
65-74	1,425	23%	386	31%	1,811	24%
Greater than 74	390	6%	118	9%	508	7%

\* 7,486 members hold at least one Cancer certification. These data do not include 279 deceased members who held Cancer certifications.

## Members with Musculoskeletal and Acute Traumatic Injuries Certifications Age Distribution\*



	Respo	onder	Survivor		
Age	#	%	#	%	
< 45	24	5%	< 10	N/A	
45-54	137	28%	< 10	N/A	
55-64	214	44%	< 10	N/A	
65-74	98	20%	0	0%	
Greater than 74	13	3%	0	0%	

\* These data do not include 4 deceased members who held musculoskeletal certifications.