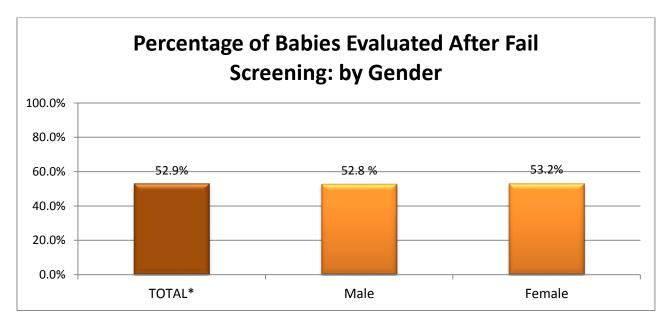
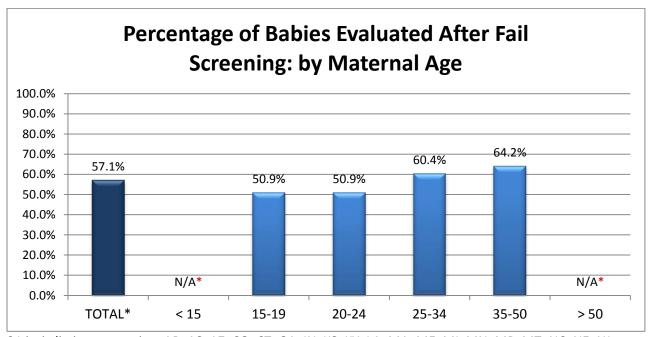
Demographics Diagnosis (2012)

Source: 2012 CDC Hearing Screening and Follow-up Survey

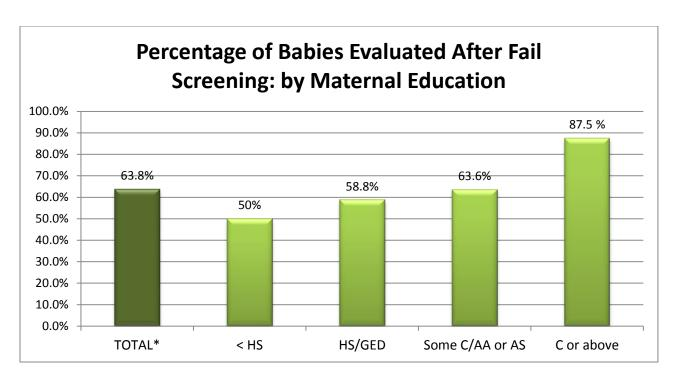


42 jurisdictions reporting: AK, AR, AS, AZ, CO, CT, GA, GU, IA, ID, IN, KS, KY, LA, MA, MD, ME, MI, MN, MP, MT, NC, ND, NE, NJ, NM, NV, OH, OK, OR, PW, RI, SC, SD, TN, TX, UT, VA, VT, WA, WI and WY



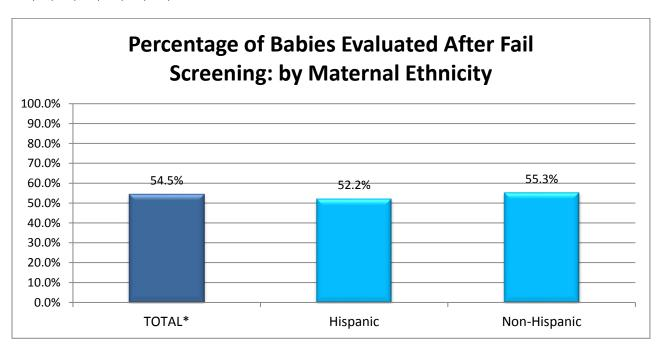
31 jurisdictions reporting: AR, AS, AZ, CO, CT, GA, IN, KS, KY, LA, MA, ME, MI, MN, MP, MT, NC, NE, NJ, NM, NV, OR, PW, RI, SC, SD, TN, VA, VT, WI, and WY

Note*: The number of infants in this category is too small to draw any conclusions from this data

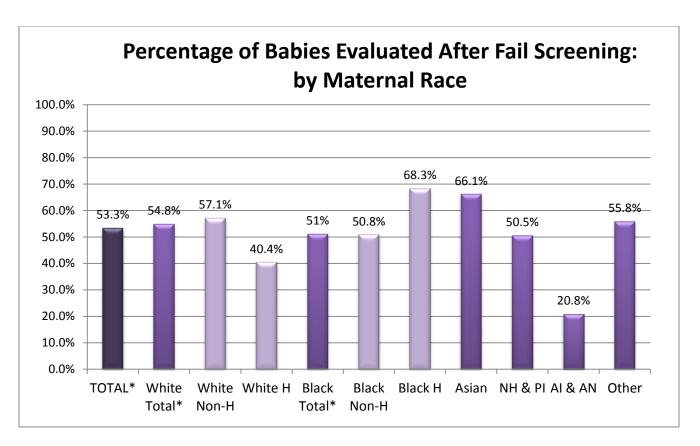


HS: High School, HS/GED: High School/General Educational Development, C/AA or AS: College/Associate of Arts or Associate of Science

27 jurisdictions reporting: AR, AZ, CO, GA, IN, KS, LA, MA, ME, MI, MN, MP, MT, NC, NE, NJ, NM, NV, OR, PW, RI, SD, TN, VA, VT, WI, and WY



29 jurisdictions reporting: AR, CO, CT, GA, GU, IN, KS, LA, MA, ME, MI, MN, MP, MT, NC, NE, NJ, NM, NV, OR, PW, RI, SC, SD, TN, VA, VT, WI, and WY



H: Hispanic, NH&PI: Native Hawaiian and Pacific Islander, Al&AN: American Indian and Alaska Native

28 jurisdictions reporting: AR, CO, CT, GA, GU, LA, MA, ME, MI, MN, MP, MT, NC, NE, NJ, NM, NV, OH, OR, PW, RI, SC, SD, TN, VA, VT, WI, and WY

Note*: Totals include "unknown" category