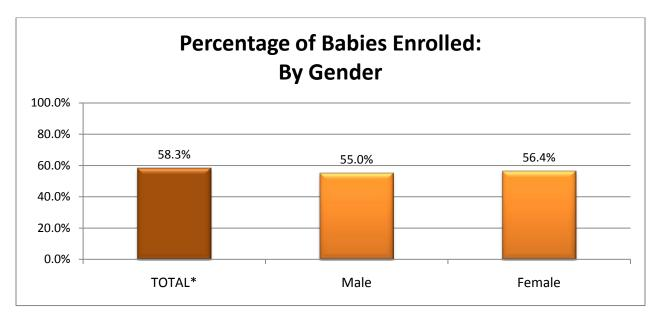
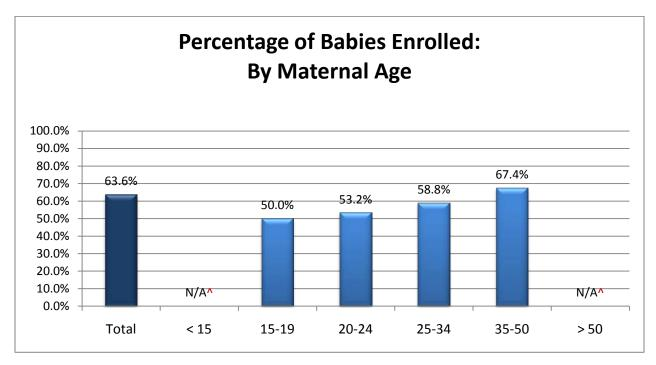
Demographics: Intervention (2007)

Source: 2007 CDC Hearing Screening and Follow-up Survey

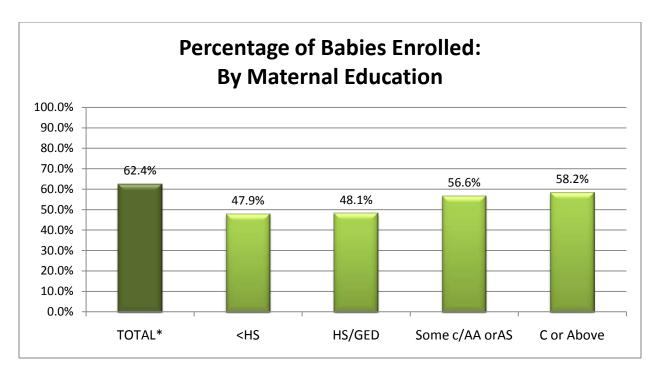


32 jurisdictions reporting: AK, AR, AZ, CT, FL, GU, HI, KS, KY,MA, ME, MI, MN, MO, MT, NC, ND, NE, NH, NJ, OK, RI, SD, TN, TX, UT, VA, VT, WA, WI, WV, and WY



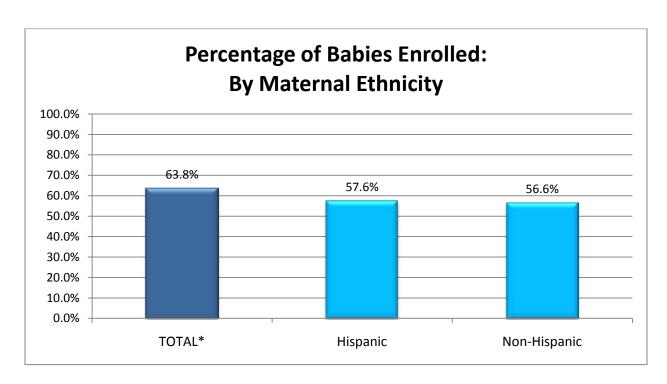
17 jurisdictions reporting: AR, CO, CT, GU, HI, KS, MA, ME, MN, MT, NE, NJ, RI, SD, TN, UT, and WY

Note^: The number of infants in this category is too small to draw any conclusions from this data

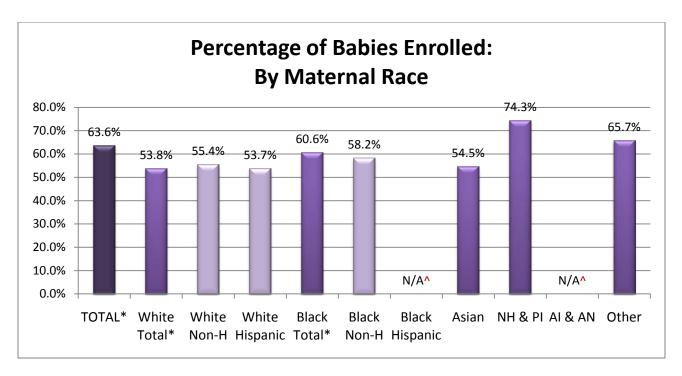


HS: High School, HS/GED: High School/General Educational Development, C/AA or AS: College/Associate of Arts or Associate of Science

12 jurisdictions reporting: AR, CO, KS, MA, ME, MO, MT, NE, NJ, RI, SD, and UT



16 jurisdictions reporting: AR, CO, CT, GU, HI, KS, MA, ME, MN, MT, NE, NJ, RI, SD, TN and UT



H: Hispanic, NH&PI: Native Hawaiian and Pacific Islander, AI&AN: American Indian and Alaska Native

15 jurisdictions reporting: AR, CO, CT, HI, KS, MA, ME, MN, MT, NE, NJ, RI, SD, TN and UT

Note^: The number of infants in this category is too small to draw any conclusions from this data

Note*: Totals include "unknown" category